IMPACT OF OIL & GAS PRODUCTION TAX CREDITS AT LOW OIL PRICES

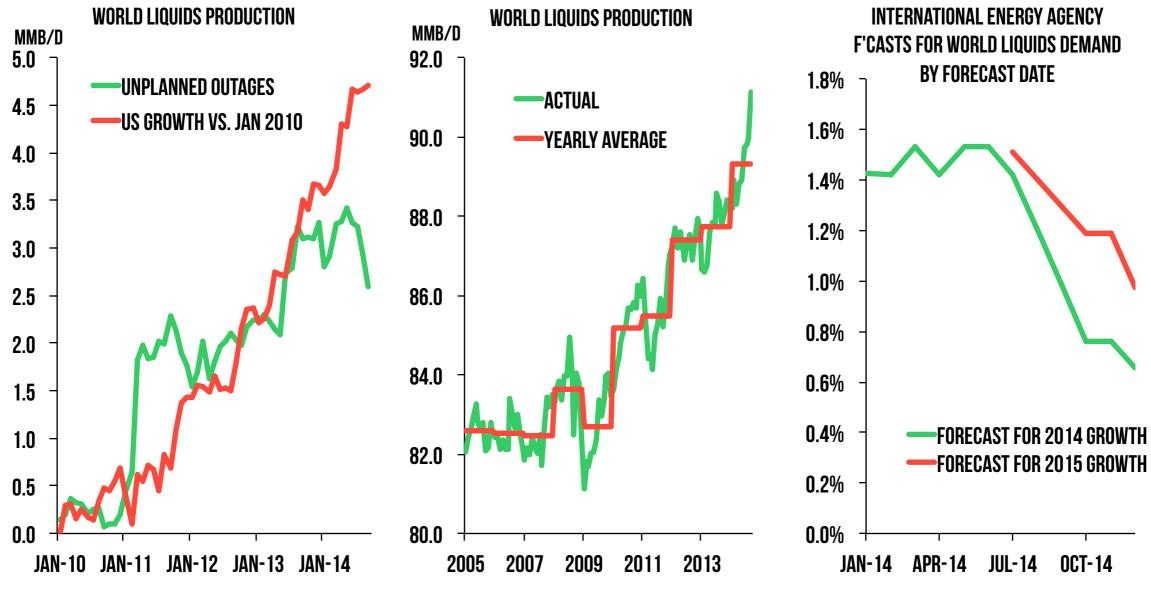
Presentation to Senate Finance Committee Juneau, Alaska > Tuesday, January 27, 2015

Janak Mayer, Partner - janak.mayer@enalytica.com Nikos Tsafos, Partner - <u>nikos.tsafos@enalytica.com</u>

http://enalytica.com



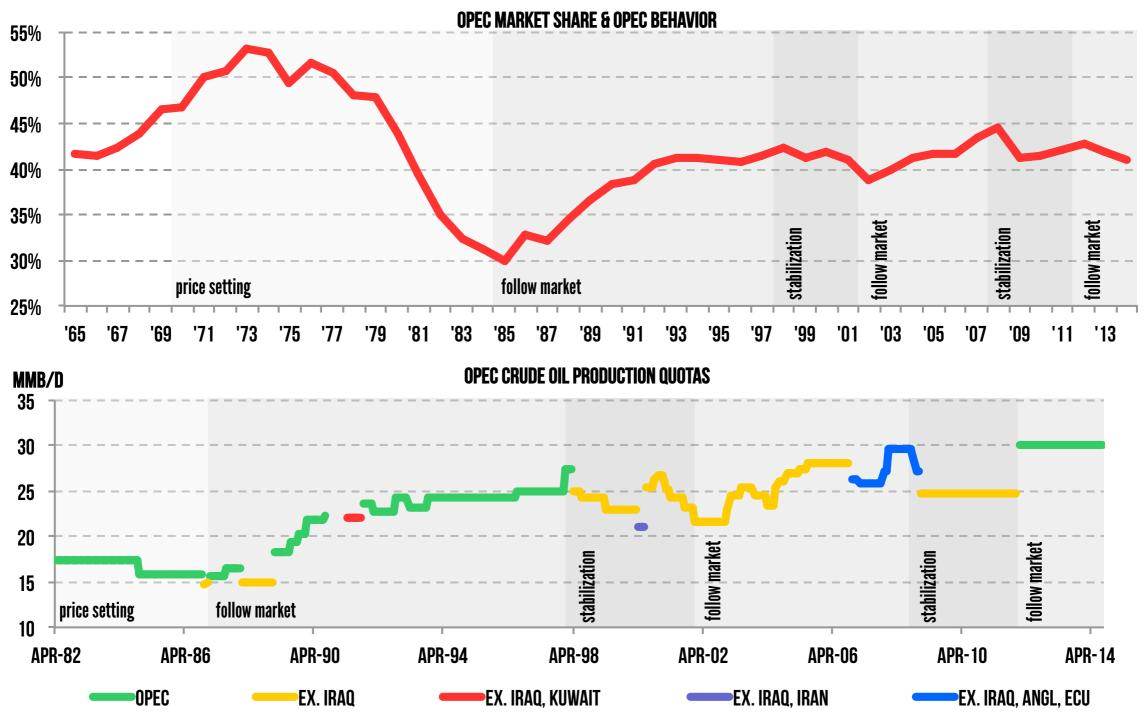
OIL PRICE DROP: HIGHER SUPPLY AND WEAKER DEMAND



SOURCE: ENALYTICA BASED ON ENERGY INFORMATION ADMINISTRATION AND INTERNATIONAL ENERGY AGENCY



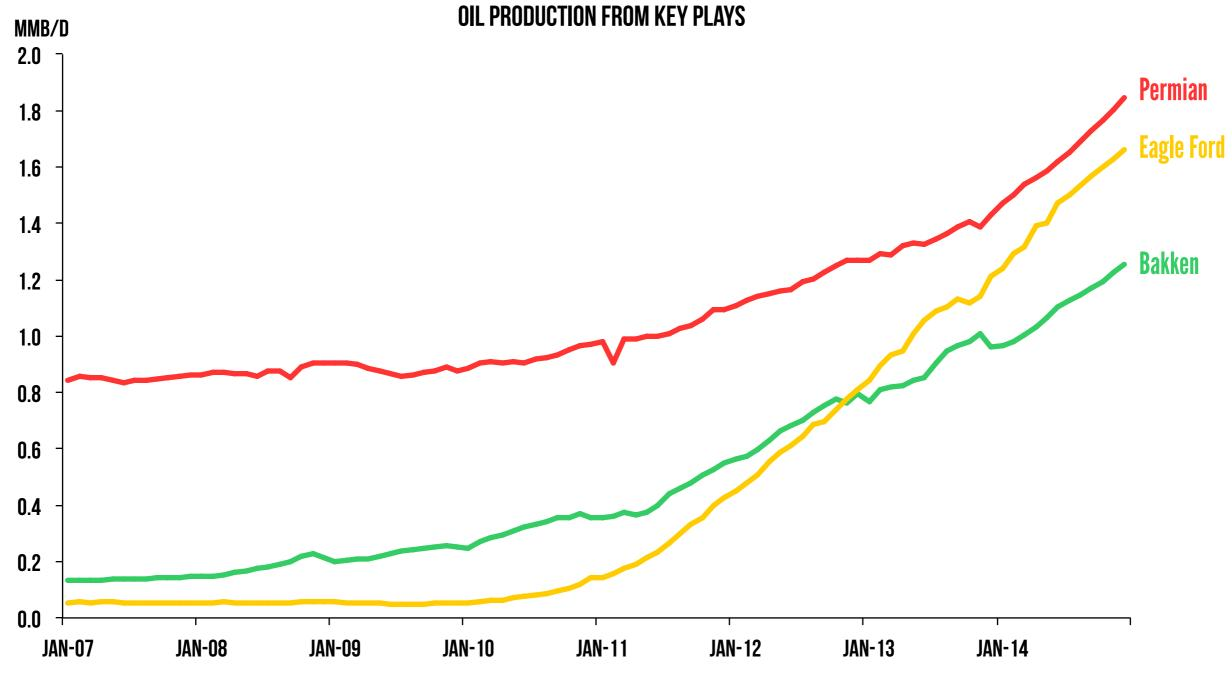
OPEC BEHAVIOR NOT A NOVELTY



SOURCE: BP STATISTICAL REVIEW OF WORLD ENERGY; US DEPARTMENT OF ENERGY, ENERGY INFORMATION ADMINISTRATION; ORGANIZATION OF PETROLEUM EXPORTING COUNTRIES (OPEC)



US PRODUCTION: SCALABLE, DIFFUSE, VARIABLE



SOURCE: US DEPARTMENT OF ENERGY, ENERGY INFORMATION ADMINISTRATION



NET CREDIT BALANCE DUE TO TWO FLOWS

. Revenues net of credits used against tax liability (big producers)—no cash outflow

. Credits paid out in cash to companies that do not have a liability

	HISTORY	FORECAST		
	FY 2014	FY 2015	FY 2016	
PRODUCTION TAX REVENUE BEFORE CREDITS	3,486.2	1,273.6	818.4	
CREDITS USED AGAINST TAX LIABILITY	888.0	750.0	510.0	
PRODUCTION TAX REVENUE	2,598.2	523.6	308.4	
CREDITS FOR POTENTIAL PURCHASE	593.0	625.0	700.0	

Source: AK DOR Fall 2014 Revenue Sources Book, p27 (all figures in \$mm)



OIL IN 2015 > TAX CREDITS AND SB21 > COOK INLET CREDITS > CONCLUSIONS two types of credit > positive impact of SB21 on revenues > credit eliminations and transitional arrangements

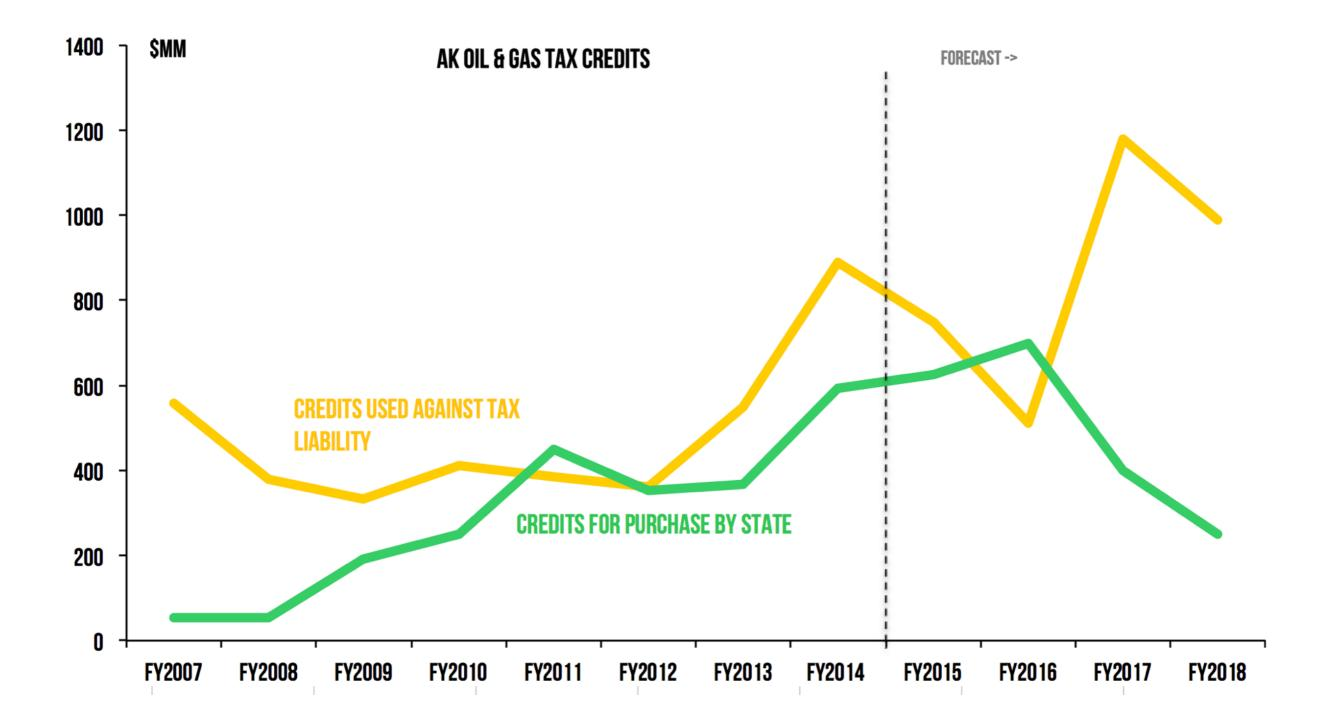
Under RSB assumptions for oil price and production, SB 21 brings more revenue than ACES would have in both FY 2015 and FY 2016; in fact, in FY 2016, under ACES producers would pay no tax and carry a credit forward.

Main differences are binding gross minimum and elimination of capital credits.

Nouth Claus and dusting and tour	FY2015				FY2016			
North Slope production and tax	\$/bbl	Mbbls	MbblsValue (\$mm)510\$38.9		\$mm) \$/bbl		Value (\$mm)	
Price & Daily Production	\$76.31	510			\$66.03	524	\$34.6	
Annual Production								
Total		185,980) \$14,192.1			191,294	\$ 12,631.1	
Royalty, Federal bbls		(23,565)) (\$1,798.2)			(24,291)	(\$1,603.9)	
Taxable bbls		162,415	\$12,393.9			167,003	\$11,027.2	
Transportation Costs	(\$9.31)	162,415	(\$1,511.3) (\$7,048.9)		(\$9.17)	.17) 167,003		
Lease Expenditures	(\$43.40)	162,415			(\$43.55) 167,0	167,003		
Production Tax			SB21	ACES			SB21	ACES
Gross Value Reduction			(\$47.3)				(\$3.0)	
Prod. Tax Value (PTV)	\$23.31		\$3,785.6	\$3,785.6	\$13.29		\$2,219.6	\$2,219.6
SB21 (35%*PTV)			\$1,325.0				\$776.9	
ACES (25%*PTV)				\$946.4				\$554.9
1) Total Tax before credits			\$1,325.0	\$946.4			\$776.9	\$554.9
2) \$8 /bbl * Taxable bbls			(\$1,299.3)				(\$1,336.0)	
3) Max credits (4% floor)			(\$889.7)				(\$397.0)	
4) RSB F'cast Credits			(\$720.0)				(\$490.0)	
5) ACES 20% Cap Credits				(\$722)				(\$797.3)
6) Total Tax after credits			\$605.0	\$224.4			\$286.9	(\$242.4)

Source: AK DOR Fall 2014 Revenue Sources Book, p99–100 (all figures in \$mm; figures in grey are enalytica estimates)

OIL IN 2015 > TAX CREDITS AND SB21 > COOK INLET CREDITS > CONCLUSIONS two types of credit > positive impact of SB21 on revenues > credit eliminations and transitional arrangements





SUNSET FOR SMALL PRODUCER-FOCUSED CREDITS

Alternative Credit for Exploration

Frontier Basin Credit

Small Producer Credit

- Collectively cost \$113 million in FY2014

IMPACT OF TRANSITIONAL ARRANGEMENTS

Support for small producer spending at 45% until January 2016 (same as ACES) Reduced to 35% thereafter



COOK INLET REMAINS HEAVILY SUBSIDIZED

Production essentially a continuation of 'ELF':

Low, fixed rate on gas

Generally no tax on most oil production

But significant credits to Cook Inlet producers:

20% capital credit

40% well expenditure credit

25% carried-forward annual loss credit

With no profit-based production tax, credits are not, as on North Slope, an investment in future production tax revenue

Could other solutions - such as state financing - offer a better solution to ease capital constraints?



Oil price drop due to excess supply and bearish demand—and OPEC acknowledging reality

Big producers still paying large sums but not enough to offset credits paid to small companies

SB 21 placed a more secure floor under state revenues when oil prices fall and eliminated many credits

Cook Inlet production still receives substantial state support-is the policy mix right?



http://enalytica.com

