#### Senate Resources Committee SB 2001 Context

Presentation by Dan E. Dickinson, CPA For Legislative Budget & Audit Committee October 22, 2007

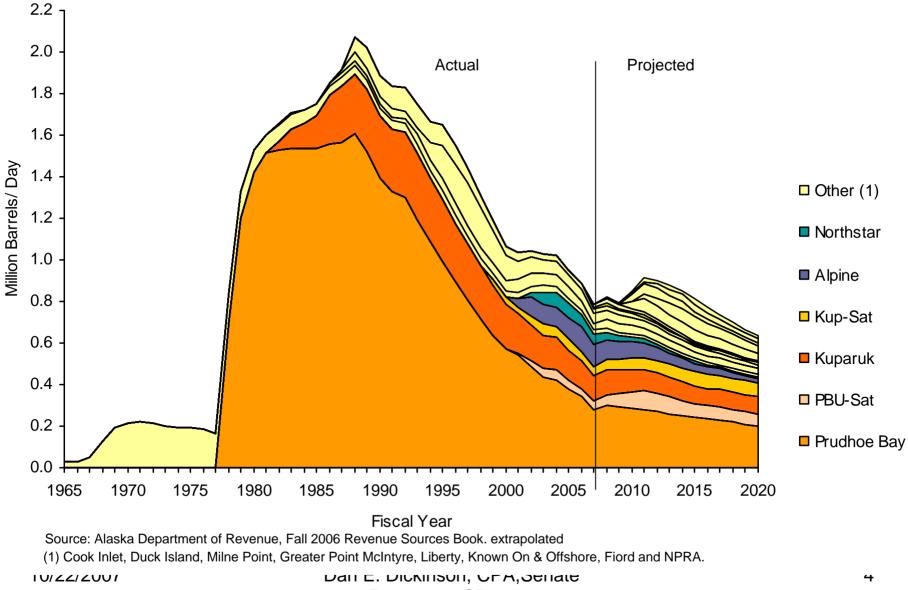
# Outline

- Part I: Context Observations from 30,000 feet
  - Clear tax rules are better than an approval process in front of a government agency
  - Broad and Robust rules applied to everyone better than a narrow rule applied to a single or few (known) taxpayers
  - Windfall Profits can be an effective taxing tool
  - Information informs judgments
- Part II: Detail applies these conclusions to SB 2001, section by section.

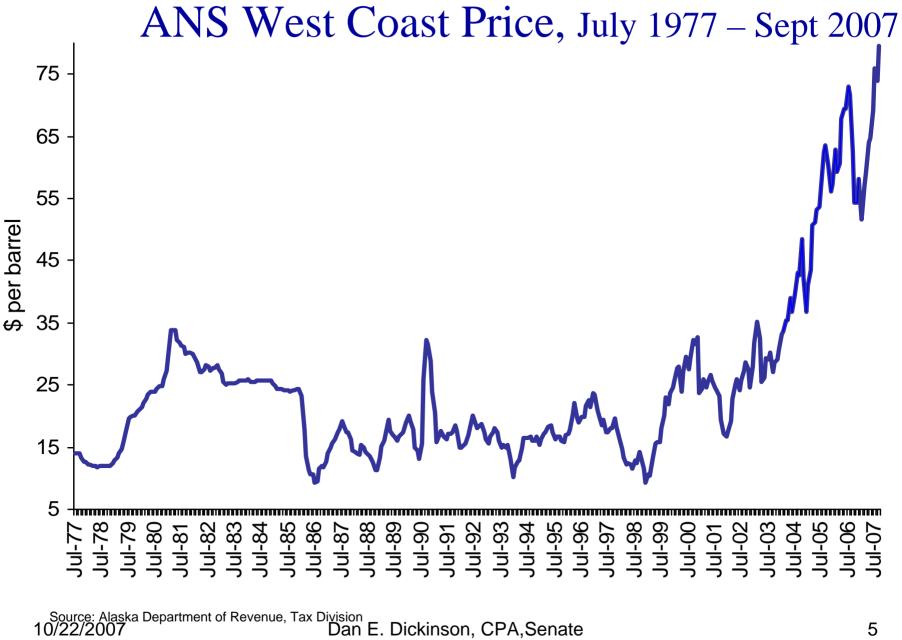
# What's going on?

- Is this a discussion of tax or is trying to "initiate a bidding round."
- Is this a commercial discussion with partners or is it a debate on fiscal policy?

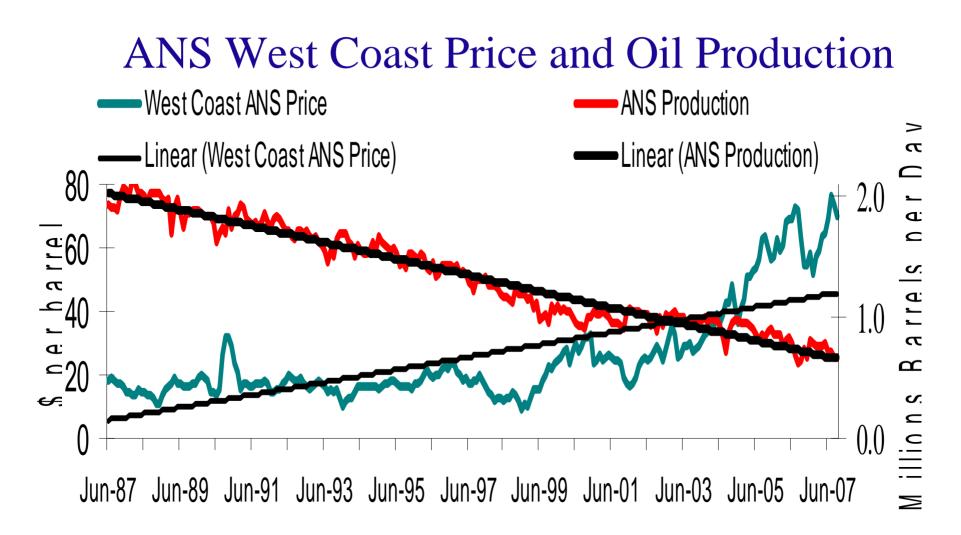
#### Alaska Oil Production, 1965 - 2020



Resources SB 2001



**Resources SB 2001** 



Source: Alaska Department of Revenue, Tax Division

10/22/2007

Dan E. Dickinson, CPA, Senate Resources SB 2001

6

#### Production vs. Price

- 2 million barrels a day at \$15 = \$30 million
- .7 million barrels a day at \$80= \$56 million

• .7 million barrels a day at \$15 = \$10 million

### Alaska Constitution

- Article 1 Declaration of Rights
- § 1. Inherent Rights
- This constitution is dedicated to the principles that all persons have a natural right to life, liberty, the pursuit of happiness, and the enjoyment of the rewards of their own industry; that all persons are equal and entitled to equal rights, opportunities, and protection under the law; and that all persons have corresponding obligations to the people and to the State.

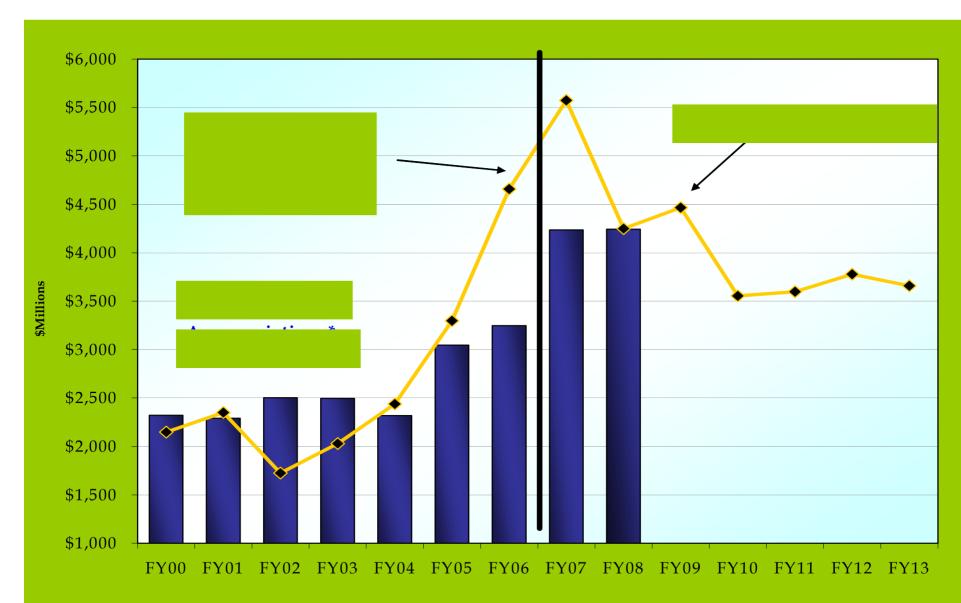
- Moving beyond the idea of taxes as a set of mutual obligations within a society – and focusing on 'leaving money on the table.'
  - For a tax rules are better than seeking approvals from regulatory agencies.
  - For a tax broad and robust rules are better than narrow rules that affect one or a few (known) taxpayers.

- What is the right level of tax?
  - If you believe that there are windfall profits that should be accruing to the government (the people) and not oil companies – then there should be a windfall profits tax.
  - If you believe this is just another commercial arrangement and only chumps take a net, then our piece should be a piece of the gross.

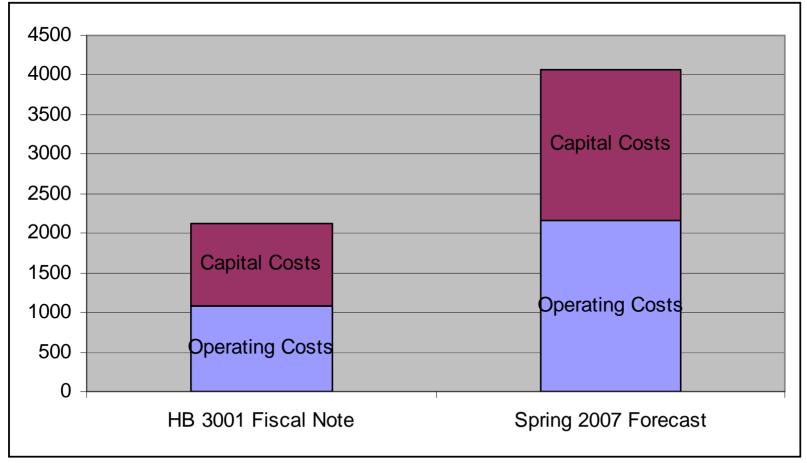
Taxation is said to be an absolute power... and like sovereign power of every other description, is trusted to the discretion of those who use it.

Chief Justice Marshal in McCulloch v Maryland (1819)

#### **Increasing Costs**

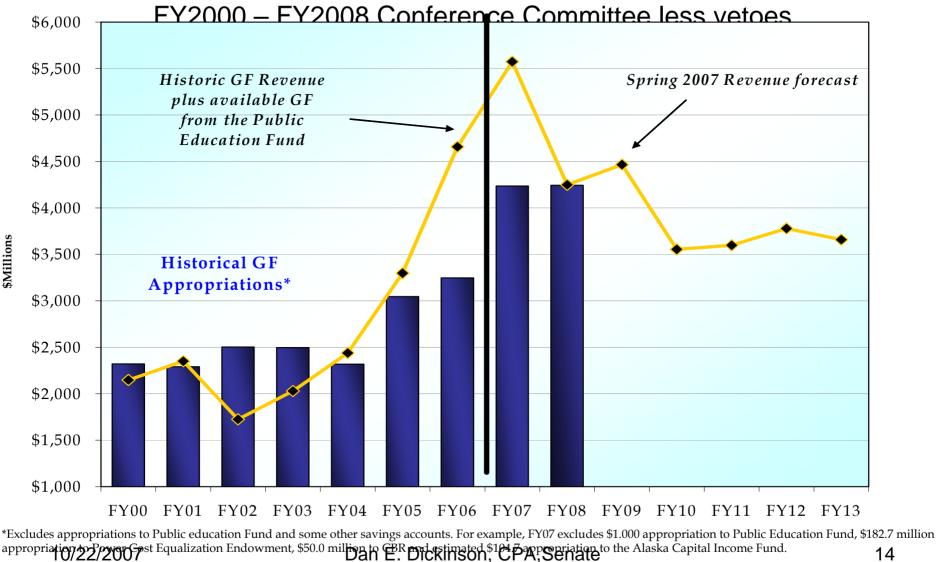


#### FY 2007 Operating Cost Assumption (\$millions)



Source: DOR August 3, 2007 report

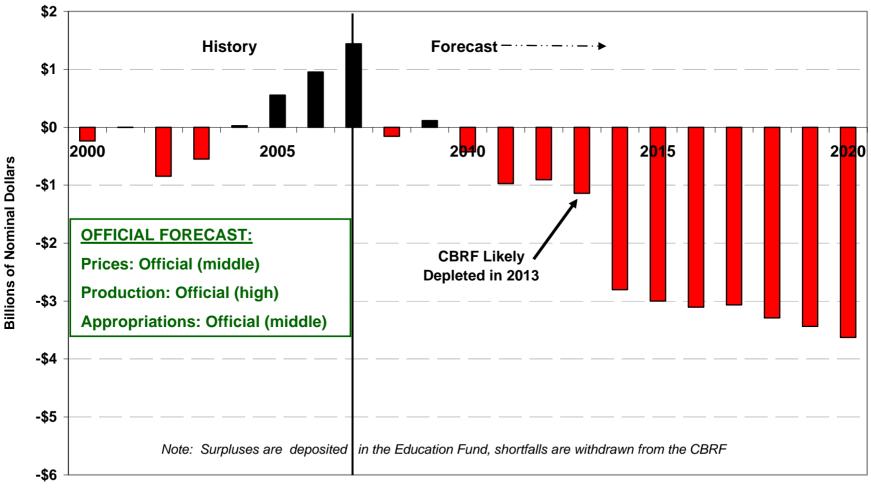
#### **General Fund Revenue including Public Education Fund versus Appropriations\***



Millions

#### Historical and Forecasted Budget Surpluses and Deficits FY 2000 to FY 2020

assumes official revenue forecast (official prices, official production) and budget appropriations growth of 2.5%



Dan E. Dickinson, CPA, Senate Resources SB 2001

## Information

- Information informs and helps with judgments - But it doesn't usually "speak for itself":
- What would have happened differently in FY 2007 with better information?

### FY 2007 first snapshot

	Regular
	Session -
<b>FY 2007</b> - All figures in millions of dollars	May 2006
TOTAL GF REVENUE:	
Oil and Gas Property Tax	36.7
Oil and Gas Income Tax	479.2
Oil and Gas Production Tax	959.8
Oil and Gas Hazadous Release	7.8
Oil and Gas Royalties	1,524.9
Total Oil & Gas	3,008.4
Non oil and gas: All other Taxes, Charges, fines & Forfeitures,	
Rents, non oil and gas Royalties, Investment Revenues	428.3
Total GF Revenue	3,436.7
Forward funding of Education used in current year:	
TOTAL GF Appropriations/Authorizations:	3,209.1
SURPLUS	227.6

Source: Leg Finance and DOR Spring 2006 RSB; average forecast price\$53.60

#### FY 2007 second snapshot

	Regular Session -		Special Session
FY 2007 - All figures in millions of dollars	May 2006	PPT	Aug 2006
TOTAL GF REVENUE:	- <b>)</b>		- 3
Oil and Gas Property Tax	36.7		36.7
Oil and Gas Income Tax	479.2		479.2
Oil and Gas Production Tax	959.8	1,343.0	2,302.8
Oil and Gas Hazadous Release	7.8		7.8
Oil and Gas Royalties	1,524.9		1,524.9
Total Oil & Gas	3,008.4		4,351.4
Non oil and gas: All other Taxes, Charges, fines & Forfeitures,			
Rents, non oil and gas Royalties, Investment Revenues	428.3		428.3
Total GF Revenue	3,436.7	1,343.0	4,779.7
Forward funding of Education used in current year:			
TOTAL GF Appropriations/Authorizations:	3,209.1		3,493.6
SURPLUS	227.6		1,286.1
Note: FY 2006 PPT payment in 2007		420.0	
FY 2007 payments in 2006:		923.0	
	-	1,343.0	

10/22/2007

Dan E. Dickinson, CPA, Senate Resources SB 2001

#### FY 2007 third snapshot

	Regular	Special	Spring	Deeteler
	Session -	Session	Forecast	0
<b>FY 2007</b> - All figures in millions of dollars	May 2006	Aug 2006	2007	Fin 2007
TOTAL GF REVENUE:				
Oil and Gas Property Tax	36.7	36.7	52.0	
Oil and Gas Income Tax	479.2	479.2	565.1	
Oil and Gas Production Tax	959.8	2,302.8	2,114.2	
Oil and Gas Hazadous Release	7.8	7.8	10.4	
Oil and Gas Royalties	1,524.9	1,524.9	1,583.0	
Total Oil & Gas	3,008.4	4,351.4	4,324.7	-
Non oil and gas: All other Taxes, Charges, fines & Forfeitures,				
Rents, non oil and gas Royalties, Investment Revenues	428.3	428.3	655.5	
Total GF Revenue	3,436.7	4,779.7	4,980.2	_
Forward funding to Public Education Fund used in current year:				572.9
Total:				5,553.1
TOTAL GF Appropriations/Authorizations:	3,209.1	3,493.6	4,980.2	
Forward funding to Public Education Fund used in current year:				572.9
Total:				5,553.10
SURPLUS	227.6	1,286.1	-	,
NB: CBRF:	20.0		70.0	

Dan E. Dickinson, CPA, Senate Resources SB 2001

#### FY 2007 comparisons

FY 2007 - All figures in millions of dollars	Special Session Aug 2006	Spring Forecast 2007	difference	%
TOTAL GF REVENUE:	-			
Oil and Gas Property Tax	36.7	52.0	15.30	42%
Oil and Gas Income Tax	479.2	565.1	85.90	18%
Oil and Gas Production Tax	2,302.8	2,114.2	(188.60)	-8%
Oil and Gas Hazadous Release	7.8	10.4	2.60	33%
Oil and Gas Royalties	1,524.9	1,583.0	58.10	4%
Total Oil & Gas	4,351.4	4,324.7	(26.70)	-1%
Non oil and gas: All other Taxes, Charges, fines &				
Forfeitures, Rents, non oil and gas Royalties,				
Investment Revenues	428.3	655.5	227.20	53%
Total GF Revenue	4,779.7	4,980.2	200.50	4%

## Information

- When and how would a 'better' forecast have made a difference?
- When and how would closer monitoring have made a difference?
- Separate debate about regulatory control issues – but that is different from the fiscal debate.
- Separate issue about long term policy

#### One way to use the information: Simple Model of FY 2008 Production Tax Revenue to match Administrations Sept 4th Handouts:

Drogroppinit

Page Tev

						Ва	se Tax			Progress	SIVITY			L	Cre	dits				
Price Scenario. Handou Scenario.	Annual Volumes	Total Destination 1/	ess Downstress	Less Upstream	Resulting Podici	<sup>a</sup> x Rate <sup>culon Tax Value</sup>	Base Tay Calculation . and 25% and culation .	Per Barrel Prov.	Adjustment for Price Tax Value Calculation for Pric	Price Index	Progressivity	Pesuting Pro-	Progressivity rate	Total Tax before	Tre Creatis Investments (Transis	Capital Costs * 200.	Tax net of cledits	tax ber Price So.	Unaccounted for in	Un <sup>acco</sup> unted r. <sup>model r.</sup>
\$/bbl N	M bbls	MM \$	MM \$	MM \$	MM \$	%	MM \$	\$/bbl	\$/bbl	\$/bbl	%	%	MM \$	MM \$	MM \$	MM \$	MM \$	MM \$	MM \$	%
A	В	C=	D	E	F=	G	H=	=	J	K=	L	M=	N=	O=	P=	Q=	R=	S	T	U=
		(A * B)			(C+D+E)	1	(F*G)	(F/B)		(I-J)		(K*L)	(M*F)	(H+N)	(Q/2)		(O+P+Q)		(S-R)	(T/S)
Unde	er Cu	rrent L	aw													Total Cos	t:			
		Per bbl:	(7.22)													1,900.0				
30	244	7,320	(1,762)	(4,058)	1,500	22.5%	337.6	6.15	40.00					337.6	(190.0)	(380.0)	-	-		
40	244	9,760	(1,762)	(4,058)	3,940	22.5%	886.6	16.15	40.00					886.6	(190.0)	(380.0)	316.6	200	(116.6)	-58%
50	244	12,200	(1,762)	(4,058)	6,380	22.5%	1,435.6	26.15	40.00					1,435.6	(190.0)	(380.0)	865.6	700	(165.6)	-24%
60	244	14,640	(1,762)	(4,058)	8,820	22.5%	1,984.6	36.15	40.00					1,984.6	(190.0)	(380.0)	1,414.6	1,300	(114.6)	-9%
70	244	17,080	(1,762)	(4,058)	11,260	22.5%	2,533.6	46.15	40.00	6.15	0.25%	1.54%	173.1	2,706.7	(190.0)	(380.0)	2,136.7	2,000	(136.7)	-7%
80	244	19,520	(1,762)	(4,058)	13,701	22.5%	3,082.6	56.15	40.00	16.15	0.25%	4.04%	553.1	3,635.7	(190.0)	(380.0)	3,065.7			

#### Under Changes indicated in Sept 4th Handouts

30	25.0%	375.1	6.15	30.00				375.1	(190.0)	185.1	200	14.9	7%
40	25.0%	985.1	16.15	30.00				985.1	(190.0)	795.1	800	4.9	1%
50	25.0%	1,595.1	26.15	30.00				1,595.1	(190.0)	1,405.1	1,300	(105.1)	-8%
60	25.0%	2,205.1	36.15	30.00	6.15	0.20% 1.23%	108.5	2,313.6	(190.0)	2,123.6	2,000	(123.6)	-6%
70	25.0%	2,815.1	46.15	30.00	16.15	0.20% 3.23%	363.7	3,178.8	(190.0)	2,988.8	2,900	(88.8)	-3%
80	25.0%	3,425.1	56.15	30.00	26.15	0.20% 5.23%	716.5	4,141.6	(190.0)	3,951.6			

#### Incremental Change: Proposal less Current Law

40 98.5 50 159.5		98.5 159.5	190.0 190.0	190.0 190.0	478.5 539.5	600 600	121.5 60.5	20% 10%
50 159.5		159.5	190.0	190.0	539 5	600	60 5	100/
				100.0	000.0	000	00.5	10%
60 220.5 (10.00) 6.15 1	1.23% 108.5	329.0	190.0	190.0	709.0	700	(9.0)	-1%
70 281.5 (10.00) 10.00 1	1.69% 190.6	472.1	190.0	190.0	852.1	900	47.9	5%
-180/22/2007	1.00%n167A	505.9	190.0	190.0	885.9			

Resources SB 2001

## Work To Date

- <u>Summary</u> Comparison between Governor's October 1, 2007 Production Tax Proposal and Current Law (2 pages dated 10/8/07)
- <u>Detail</u> Comparison between Governor's October 1, 2007 Production Tax Proposal and Current Law (6 pages dated 10/8/07)
- Preliminary estimate of the FY 2008 revenue effects of four changes proposed by Governor Sarah Palin to the oil and gas production tax as 43.55 ON Sept 4, 2007 and October 1, 2007 (October 3, 2007)
- Sectional Analysis (with Steve Porter) On October 1 work draft, and supplemental analysis on SB/HB 2001

### Part II -detail

Looking for places where

- tax rules are replaced by the discretion of an agency (or vice versa)
- Broad and robust rules are replaced with narrow specific approaches.
- might make production tax, or features of it look more or less like a windfall profits tax
- Data might not yield hoped for information